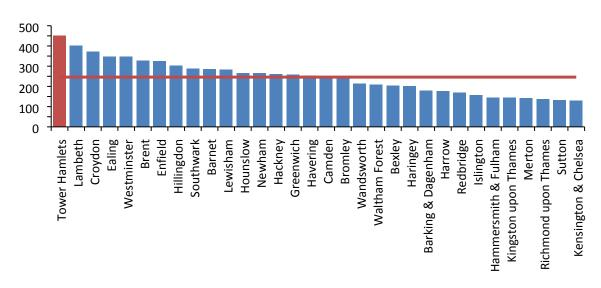
Appendix B: Current Crime Data & Performance

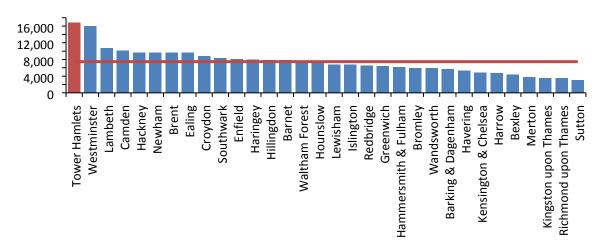
The following performance information was produced by MOPAC in July 2017.

Anti-Social Behaviour Environmental Calls 2016-17



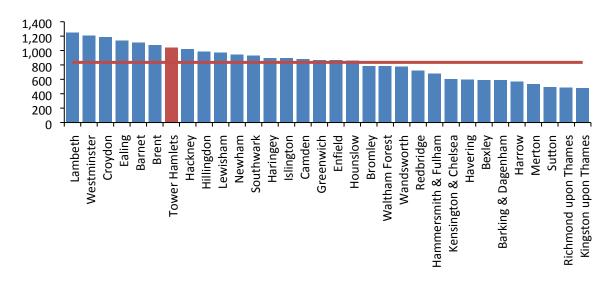
- Tower Hamlets had the highest level of Anti-Social Behaviour calls, that is 200 more than the London borough average.
- Figures varied between inner and outer London boroughs

Anti-Social Behaviour Nuisance Calls 2016-17



- Tower Hamlets and Westminster had significantly higher ASB calls than the rest of other London boroughs, a difference of over 5,000 calls.
- Tower Hamlets had over fives the amount of calls as Sutton which had the lowest.
- The London borough average was over 7,400, more twice as much as Sutton which was lowest.

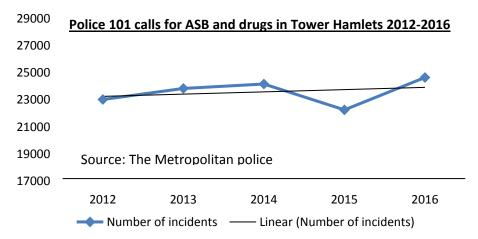
Anti-Social Behaviour Personal Calls 2016-17



- Lambeth and Westminster had the highest recorded ASB calls of all London boroughs.
- Lambeth had double the amount of calls as Kingston, which had the lowest.

ASB Trend

There has been an upward trend of reported ASB incidents in the borough over the last five years and Tower Hamlets was ranked second in terms of ASB incidents among London boroughs between 2012 and 2016.



Violent Crime in the Borough

Tower Hamlets faces a number of crime incidents, especially in the areas of gangs (including knife crime). The tables below show some notable crime incidents in the Borough:

Knife crime with injury (under 25s)

Borough	London Ranking	Rolling 12 Months to April 2017	Rolling 12 Months to April 2016	Rolling 12 months to April 2015
Lambeth	1	137	89	95
Southwark	2	132	82	98
Tower	3	121	93	98

Hamlets				
Croydon	4	105	66	67
Newham	5	104	99	100

Source: MOPAC Gangs Data Dashboard 14.06.17

Gang flagged offences

Borough	London Ranking	Rolling 12 Months to April 2017	Rolling 12 Months to April 2016	Rolling 12 months to April 2015
Greenwich	1	206	85	65
Hackney	2	123	193	191
Tower Hamlets	3	86	207	97
Enfield	4	85	106	108
Lambeth	5	61	101	129

Source: MOPAC Gangs Data Dashboard 14.06.17